Evo 6EH

Evo 6EH is a mid-high loudspeaker offering high output and controlled directivity.

It is most frequently used as the high power mid-high section of a modular system, in combination with F215 mkll and bass (F124, F221 or BR221). Also useful for front fills in larger systems.



Features:

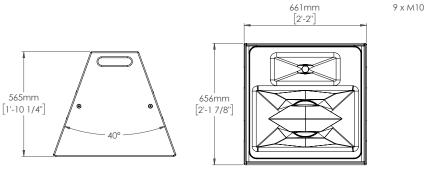
- ·Fully horn loaded for high efficiency
- •Two-way active (biamp)
- •Funktion-One designed drivers
- ·Low weight Neodymium magnets throughout
- ·Fitted with M10 flying points
- ·Optional wheelboard
- ·Optional foam-backed steel grille
- •Evo 6EL mid-bass available
- •Evo 6SH skeletal version available
- •Evo 7EH available with narrower dispersion & higher intensity

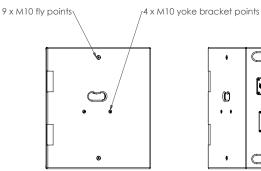
Frequency Response (-3dB): 250Hz - 18kHz
Weight: 38kg (84lbs)
Nominal Dispersion: 50° Horizontal x 25° Vertical
Connectors: 2 x Neutrik NL8 or NL4

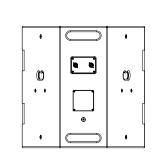
Driver	Crossover Frequencies	Sensitivity (at 1m)*	Power (AES)	Nominal Impedance
10"	220Hz - 4kHz	112dB at 4.9V	250W	24Ω
1.4"	4kHz - Up	114dB at 5.6V	75W	32Ω

^{*}Measured in free field

Specific crossover settings can be found at www.funktion-one.com/support







Dimensions in Metric and Imperial

D0004-01