

SB10

Utilising the same design principles as the SB8, the larger SB10 provides higher output and deeper bass.

Perfect for applications where a conventionally sized subwoofer is too large and obtrusive, such as bars, restaurants, retail and galleries.

The small size of the SB1O also makes it suitable for domestic applications, such as a dynamic and precise LFE channel in a home theatre system, or as bass extension for the F5 or F81 in a 2.1 listening or monitoring system.



Features:

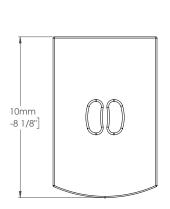
- ·Bespoke high sensitivity 10" bass driver
- •Powerful and convincing bass in a very small package
- Dynamic and musical
- •No EQ or controller required only crossover filters

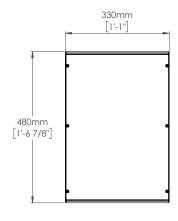
Frequency Response (-3dB): 45Hz - 300Hz
Weight: 19kg (42lbs)
Nominal Dispersion: N/A
Connectors: 2 x Neutrik NL4


Driver	Crossover Frequencies	Sensitivity (at 1m)*	Power (AES)	Nominal Impedance
10"	40Hz - 140Hz	98dB at 2.8V	300W	8Ω

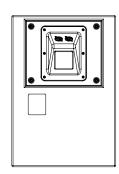
^{*}Measured in half space

Specific crossover settings can be found at <u>www.funktion-one.com/support</u>









Dimensions in Metric and Imperial

DO021-01